

Title:	How to configure Event Video Transfer via Email	Version:	v1.0	Date:	10/10/2018
	Settings				
Product:	AX Series Wireless Security Control Panel			Page:	1 of 5

#### **Preparation**

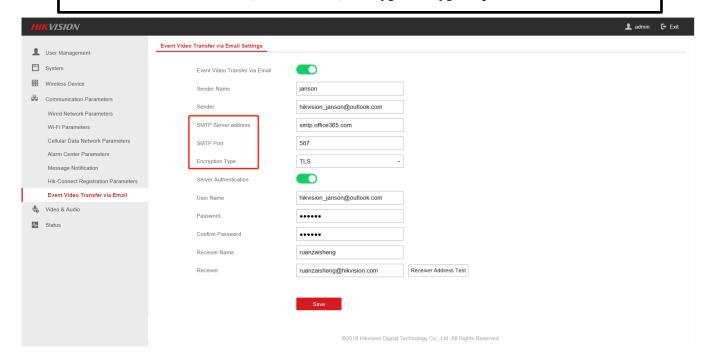
- 1. AX Series Wireless Security Control Panel, V1.0.0 or above
- 2. Internet Explorer or 4200 (2.7.3.8)

### How to configure Event Video Transfer via Email Settings

You can add two network cameras to the wireless security control panel, and link the camera with the selected zone for video monitoring. The following document will tell you how to configure event video transfer via Email settings to send Alarm Email.

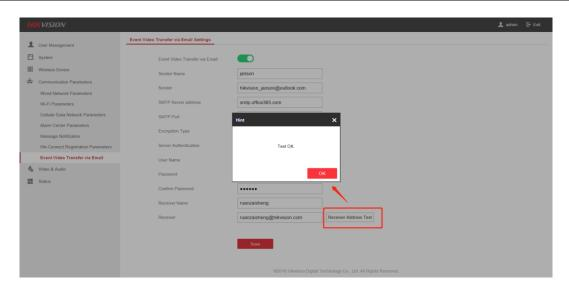
#### 1. Set Email to Receive Alarm Video

- 1) Click Communication Parameters → Event Video Transfer via Email to enter the page.
- 2) Click the block to enable the function.
- 3) Enter the sender's information.
- 4) Enter the receiver's information.
- 5) Click Receiver Address Test and make sure the address is correct
- 6) Click Save.
- Note SMPT Server address, SMTP Port, Encryption Type depend on sender Email.





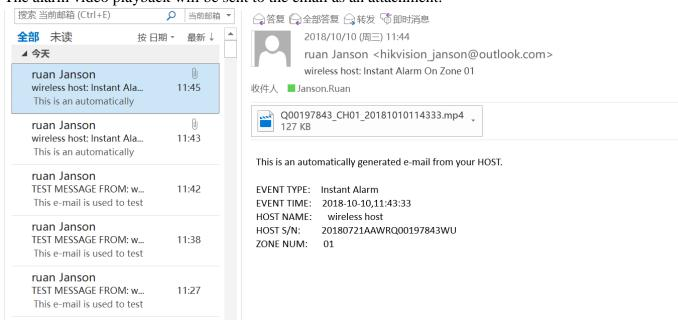
Title:	How to configure Event Video Transfer via Email Settings	Version:	v1.0	Date:	10/10/2018
Product:	AX Series Wireless Security Control Panel				2 of 5



#### 2. Results Show

#### **Email:**

The alarm video playback will be sent to the email as an attachment.





Title:	How to configure Event Video Transfer via Email	Version:	v1.0	Date:	10/10/2018
	Settings				
Product:	AX Series Wireless Security Control Panel			Page:	3 of 5

#### **Part E-mail account instructions:**

	User Name/ Password	Sender	SMPT Server address	SMTP Port	Encryption Type
Gmail	XXXX	XXXX@gmail.co m	smtp.gmail.com	587	TLS/STARTTLS(TLS)
OUTLOO K	XXXX@outlook.c om	XXXX@outlook.c	smtp.office365.co m	587	STARTTLS(TLS)
hotmail	XXXX@hotmail.c	XXXX@outlook.c	smtp.office365.co m	587	STARTTLS(TLS)
Yahoo	XXXX	XXXX@yahoo.co m	smtp.mail.yahoo.c om	587	STARTTLS(TLSV1.2)
126	XXX	XXX@126.com	smtp.126.com	465	SSL/TLS
Sina	XXXX	XXXX@sina.com	smtp.sina.com	25/465/5 87	SSL/TLS/STARTTLS(S SL/TLS)

For user name: outlook and hotmail email need to write the full name, other email only need to write @ before.

#### **Some abnormal situation:**

#### **Gmail**

Sometimes, Gmail sending not success, maybe have two reason.

- 1) Google stop application or device Log in Gmail which does not meet their safety standards. Log in the website (<a href="https://www.google.com/settings/security/lesssecureapps">https://www.google.com/settings/security/lesssecureapps</a>), and enable the application of unsafe access, equipment can send mail normally.
- 2) Gmail didn't remove captcha authentication
  Log in the website (<a href="https://accounts.google.com/b/0/displayunlockcaptcha">https://accounts.google.com/b/0/displayunlockcaptcha</a>), and click Continue.

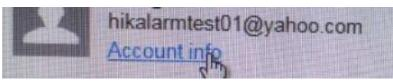
#### Yahoo

Yahoo mail also have corresponding security Settings

1) Log in Email accounts



Title:	How to configure Event Video Transfer via Email Settings	Version:	v1.0	Date:	10/10/2018
Product:	AX Series Wireless Security Control Panel				4 of 5



2) Click less secure sign-in, the email can send successfully.

## Allow apps that use less secure sign-in



Some non-Yahoo apps and devices use less secure sign-in technology, which could leave your account vulnerable. You can turn off access (which we recommend) or choose to use them

deenite the risks



Title:	How to configure Event Video Transfer via Email Settings	Version:	v1.0	Date:	10/10/2018
Product:	AX Series Wireless Security Control Panel				5 of 5

# First Choice for Security Professionals HIKVISION Technical Support